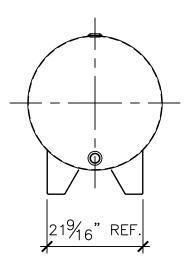
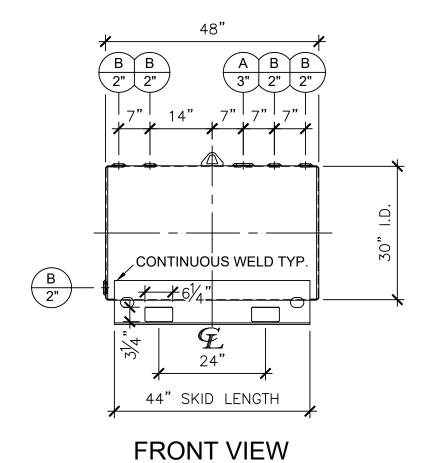
NOZZLE SCHEDULE						
ITEM	SIZE	RATING	TYPE	MATL	REMARKS	NOTES
Α	3"	N.P.T.	W.F.	C.S.	-	EMERGENCY VENT OPENING
В	2"	N.P.T.	W.F.	C.S.	-	-




LEFT SIDE





- A. Material: H.R. Carbon Steel.
- B. Design Pressure: Atmospheric.
- C. Design Temperature: Ambient.
- D. Built & Labeled per U.L. Spec. #142.
- E. Exterior: Gray primer included; see Sales Order for top coat.
- F. All Fittings to be protected for shipment.
- G. Customer to verify nozzle sizes, locations, and quantities.
- H. Saddles/skids may require shimming or grouting during installation.



This drawing may contain CONFIDENTIAL information and is intended only for the use of the specific individual(s) to which it is addressed